

Urban Transit Systems - Capital Assistance

TIP ID 40-1602-05 Year of Operation Ongoing

Agency MTA - Transit Project Type Fleet improvement

Project Category Emission Reduction Strategy Functional Class NA

Conformity Status Exempt Physical Data NA

CIP or CTP ID(s) N/A Est. Total Cost \$2,364,000

Description:

Capital assistance for the purchase of vehicles, equipment, and facilities for Harford County (Harford County Transportation Services).

Justification:

Urban transit capital assistance will enable Harford County locally operated transportation systems to operate such that local needs for service can be met.

Connection to Long-Range Transportation Planning Goals:

2.C Improve and Maintain the Existing Infrastructure -- Maintain/replace transit vehicles.
3.A Improve Accessibility -- Increase transportation alternatives for all segments of the population.
5.A Conserve and Enhance the Environment -- Provide alternatives to single-occupant passenger vehicles / apply emission reduction technologies.



2019 - 2022 Transportation Improvement Program

Emission Reduction Strategy

Urban Transit Systems - Capital Assistance

(Funding in Thousands)

Section 5307 Urbanized Area Formula Program (funding for capital projects)

Phase	FY 2019 Federal Funds	FY 2019 Matching Funds	FY 2020 Federal Funds	FY 2020 Matching Funds	FY 2021 Federal Funds	FY 2021 Matching Funds	FY 2022 Federal Funds	FY 2022 Matching Funds	Total Four-Year Funding Request
CON	\$0	\$0	\$0	\$0	\$0	\$0	\$0	\$0	\$0
OTH	\$340	\$85	\$340	\$85	\$340	\$85	\$340	\$85	\$1,700
PE	\$0	\$0	\$0	\$0	\$0	\$0	\$0	\$0	\$0
PP	\$0	\$0	\$0	\$0	\$0	\$0	\$0	\$0	\$0
ROW	\$0	\$0	\$0	\$0	\$0	\$0	\$0	\$0	\$0
Subtotal	\$340	\$85	\$340	\$85	\$340	\$85	\$340	\$85	\$1,700

Section 5339 (Bus and Bus Facilities Formula Program)

Phase	FY 2019 Federal Funds	FY 2019 Matching Funds	FY 2020 Federal Funds	FY 2020 Matching Funds	FY 2021 Federal Funds	FY 2021 Matching Funds	FY 2022 Federal Funds	FY 2022 Matching Funds	Total Four-Year Funding Request
CON	\$0	\$0	\$0	\$0	\$0	\$0	\$0	\$0	\$0
OTH	\$133	\$33	\$133	\$33	\$133	\$33	\$133	\$33	\$664
PE	\$0	\$0	\$0	\$0	\$0	\$0	\$0	\$0	\$0
PP	\$0	\$0	\$0	\$0	\$0	\$0	\$0	\$0	\$0
ROW	\$0	\$0	\$0	\$0	\$0	\$0	\$0	\$0	\$0
Subtotal	\$133	\$33	\$133	\$33	\$133	\$33	\$133	\$33	\$664
			, 1						
Total	\$473	\$118	\$473	\$118	\$473	\$118	\$473	\$118	\$2,364

Page 223 of 470 2019-2022



Bus and Paratransit Vehicle Overhaul and Replacement

TIP ID 40-1802-05 Year of Operation Ongoing

Agency MTA - Transit Project Type Fleet improvement

Project Category Emission Reduction Strategy Functional Class NA

Conformity Status Exempt Physical Data NA

CIP or CTP ID(s) Multiple Est. Total Cost \$198,626,000

Description:

This project provides for the routine replacement of buses past their useful service life. Planned purchases include 301 forty-foot clean diesel buses. MTA will also proactively repair and replace bus components at key points in the vehicle's life, including the vehicle engine, battery, brakes, suspension, body, paint, and wheelchair/ADA, electrical, and pneumatic systems. Batteries in hybrid electric buses near the end of their useful life will be replaced. This project also covers the purchase of paratransit vehicles under MTA's Mobility program. Mobility is a specialized door-to-door service for people with disabilities who are not able to ride fixed route public transportation, including lift equipped buses. This project previously had TIP ID 40-1601-05. In addition to the matching funds listed, MTA has committed \$97.5 million in state dollars.

Justification:

In order to reduce operating and maintenance costs, the MTA is committed to procuring new buses to support fleet capacity requirements and to replace aging equipment. This systematic replacement reduces high out of commission rates and the excessive major repair problems that arise from retaining buses beyond their economic life. Replacement with clean diesel buses helps meet higher federal emissions standards. To improve bus reliability, the mini overhaul program for bus vehicles will simultaneously increase vehicle lifespan, improve maintenance efficiency, reduce mechanical breakdowns, mitigate safety risks, develop the workforce through training, and create cost savings. Funds are also needed to provide paratransit vehicles within the Baltimore region. MTA's Mobility program satisfies the American with Disabilities Act (ADA) provisions adopted by the Federal Transit Administration.

Connection to Long-Range Transportation Planning Goals:

- 2.C Improve and Maintain the Existing Infrastructure -- Maintain/replace transit vehicles.
- 3.A Improve Accessibility -- Increase transportation alternatives for all segments of the population.
- 3.B Improve Accessibility -- Improve ADA-related conditions for pedestrians / transit riders.
- 5.A Conserve and Enhance the Environment -- Provide alternatives to single-occupant passenger vehicles / apply emission reduction technologies.



Page 224 of 470 2019-2022

2019 - 2022 Transportation Improvement Program

Emission Reduction Strategy

Bus and Paratransit Vehicle Overhaul and Replacement

(Funding in Thousands)

Section 5307 Urbanized Area Formula Program (funding for capital projects)

Phase	FY 2019 Federal Funds	FY 2019 Matching Funds	FY 2020 Federal Funds	FY 2020 Matching Funds	FY 2021 Federal Funds	FY 2021 Matching Funds	FY 2022 Federal Funds	FY 2022 Matching Funds	Total Four-Year Funding Request
CON	\$10,245	\$2,561	\$26,212	\$6,553	\$9,172	\$2,293	\$34,607	\$8,652	\$100,295
OTH	\$0	\$0	\$0	\$0	\$0	\$0	\$0	\$0	\$0
PE	\$0	\$0	\$0	\$0	\$0	\$0	\$0	\$0	\$0
PP	\$0	\$0	\$0	\$0	\$0	\$0	\$0	\$0	\$0
ROW	\$0	\$0	\$0	\$0	\$0	\$0	\$0	\$0	\$0
Subtotal	\$10,245	\$2,561	\$26,212	\$6,553	\$9,172	\$2,293	\$34,607	\$8,652	\$100,295

Page 225 of 470 2019-2022





Bus and Paratransit Vehicle Overhaul and Replacement

(Funding in Thousands)

Section 5339 (Bus and Bus Facilities Formula Program)

Phase	FY 2019 Federal Funds	FY 2019 Matching Funds	FY 2020 Federal Funds	FY 2020 Matching Funds	FY 2021 Federal Funds	FY 2021 Matching Funds	FY 2022 Federal Funds	FY 2022 Matching Funds	Total Four-Year Funding Request
CON	\$3,625	\$906	\$3,698	\$925	\$3,772	\$943	\$3,848	\$962	\$18,679
ОТН	\$0	\$0	\$0	\$0	\$0	\$0	\$0	\$0	\$0
PE	\$0	\$0	\$0	\$0	\$0	\$0	\$0	\$0	\$0
PP	\$0	\$0	\$0	\$0	\$0	\$0	\$0	\$0	\$0
ROW	\$0	\$0	\$0	\$0	\$0	\$0	\$0	\$0	\$0
Subtotal	\$3,625	\$906	\$3,698	\$925	\$3,772	\$943	\$3,848	\$962	\$18,679

Congestion Mitigation and Air Quality

Phase	FY 2019 Federal Funds	FY 2019 Matching Funds	FY 2020 Federal Funds	FY 2020 Matching Funds	FY 2021 Federal Funds	FY 2021 Matching Funds	FY 2022 Federal Funds	FY 2022 Matching Funds	Total Four-Year Funding Request
CON	\$14,197	\$3,549	\$24,774	\$6,194	\$15,028	\$3,757	\$9,722	\$2,431	\$79,652
OTH	\$0	\$0	\$0	\$0	\$0	\$0	\$0	\$0	\$0
PE	\$0	\$0	\$0	\$0	\$0	\$0	\$0	\$0	\$0
PP	\$0	\$0	\$0	\$0	\$0	\$0	\$0	\$0	\$0
ROW	\$0	\$0	\$0	\$0	\$0	\$0	\$0	\$0	\$0
Subtotal	\$14,197	\$3,549	\$24,774	\$6,194	\$15,028	\$3,757	\$9,722	\$2,431	\$79,652
			- 1						
Total	\$28,067	\$7,016	\$54,684	\$13,672	\$27,972	\$6,993	\$48,177	\$12,045	\$198,626

Page 226 of 470 2019-2022



Small Urban Transit Systems - Capital Assistance

TIP ID 40-9502-05 Year of Operation Ongoing

Agency MTA - Transit Project Type Fleet improvement

Project Category Emission Reduction Strategy Functional Class NA

Conformity Status Exempt Physical Data NA

CIP or CTP ID(s) NA Est. Total Cost \$1,600,000

Description:

Capital assistance to small urban transit systems throughout the region to purchase vehicles, equipment, and facilities. The Baltimore region's small urban transit systems include Carroll Transit System and Anne Arundel County.

Justification:

Small urban transit capital assistance will enable locally operated transportation systems to operate such that local needs for services can be met. The small urban systems are important components of the regional transportation network.

Connection to Long-Range Transportation Planning Goals:

- 2.C Improve and Maintain the Existing Infrastructure -- Maintain/replace transit vehicles.
- 3.A Improve Accessibility -- Increase transportation alternatives for all segments of the population.

 5.A Conserve and Enhance the Environment -- Provide alternatives to single-occupant passenger
- 5.A Conserve and Enhance the Environment -- Provide alternatives to single-occupant pass vehicles / apply emission reduction technologies.



2019 - 2022 Transportation Improvement Program

Emission Reduction Strategy

Small Urban Transit Systems - Capital Assistance

(Funding in Thousands)

Section 5307 Urbanized Area Formula Program (funding for capital projects)

Phase	FY 2019 Federal Funds	FY 2019 Matching Funds	FY 2020 Federal Funds	FY 2020 Matching Funds	FY 2021 Federal Funds	FY 2021 Matching Funds	FY 2022 Federal Funds	FY 2022 Matching Funds	Total Four-Year Funding Request
CON	\$0	\$0	\$0	\$0	\$0	\$0	\$0	\$0	\$0
OTH	\$160	\$40	\$160	\$40	\$160	\$40	\$160	\$40	\$800
PE	\$0	\$0	\$0	\$0	\$0	\$0	\$0	\$0	\$0
PP	\$0	\$0	\$0	\$0	\$0	\$0	\$0	\$0	\$0
ROW	\$0	\$0	\$0	\$0	\$0	\$0	\$0	\$0	\$0
Subtotal	\$160	\$40	\$160	\$40	\$160	\$40	\$160	\$40	\$800

Page 228 of 470 2019-2022

2019 - 2022 Transportation Improvement Program

Emission Reduction Strategy

Small Urban Transit Systems - Capital Assistance

(Funding in Thousands)

Section 5339 (Bus and Bus Facilities Formula Program)

Phase	FY 2019 Federal Funds	FY 2019 Matching Funds	FY 2020 Federal Funds	FY 2020 Matching Funds	FY 2021 Federal Funds	FY 2021 Matching Funds	FY 2022 Federal Funds	FY 2022 Matching Funds	Total Four-Year Funding Request
CON	\$0	\$0	\$0	\$0	\$0	\$0	\$0	\$0	\$0
отн	\$160	\$40	\$160	\$40	\$160	\$40	\$160	\$40	\$800
PE	\$0	\$0	\$0	\$0	\$0	\$0	\$0	\$0	\$0
PP	\$0	\$0	\$0	\$0	\$0	\$0	\$0	\$0	\$0
ROW	\$0	\$0	\$0	\$0	\$0	\$0	\$0	\$0	\$0
Subtotal	\$160	\$40	\$160	\$40	\$160	\$40	\$160	\$40	\$800
Total	\$320	\$80	\$320	\$80	\$320	\$80	\$320	\$80	\$1,600

Page 229 of 470 2019-2022



Ridesharing - Baltimore Region

TIP ID 40-9901-01 Year of Operation Ongoing

Agency MTA - Transit Project Type Ridesharing

Project Category Emission Reduction Strategy Functional Class NA

Conformity Status Exempt Physical Data NA

CIP or CTP ID(s) 0045 **Est. Total Cost** \$2,672,000

Description:

The ridesharing project covers the activities of the ridesharing program in all jurisdictions in the Baltimore region, including the Guaranteed Ride Home (GRH) Program. Entities eligible to receive funding include Baltimore City, Baltimore Metropolitan Council, and Anne Arundel, Howard, and Harford counties.

Justification:

The Maryland Ridesharing Program is to promote the use of alternatives to the single occupant vehicle through mass transit, carpools, and vanpools with financial assistance under the Rideshare/Commuter Assistance Program. Funding is provided to eligible entities to assist with the promotion and management of their Rideshare Program.

Connection to Long-Range Transportation Planning Goals:

3.A Improve Accessibility -- Increase transportation alternatives for all segments of the population. 5.A Conserve and Enhance the Environment -- Provide alternatives to single-occupant passenger vehicles / apply emission reduction technologies.

5.D Conserve and Enhance the Environment -- Reduce greenhouse gas emissions in accordance with state and local sustainability and climate change plans.



Page 230 of 470 2019-2022

2019 - 2022 Transportation Improvement Program

Emission Reduction Strategy

Ridesharing - Baltimore Region

(Funding in Thousands)

Congestion Mitigation and Air Quality

Phase	FY 2019 Federal Funds	FY 2019 Matching Funds	FY 2020 Federal Funds	FY 2020 Matching Funds	FY 2021 Federal Funds	FY 2021 Matching Funds	FY 2022 Federal Funds	FY 2022 Matching Funds	Total Four-Year Funding Request
CON	\$0	\$0	\$0	\$0	\$0	\$0	\$0	\$0	\$0
OTH	\$668	\$0	\$668	\$0	\$668	\$0	\$668	\$0	\$2,672
PE	\$0	\$0	\$0	\$0	\$0	\$0	\$0	\$0	\$0
PP	\$0	\$0	\$0	\$0	\$0	\$0	\$0	\$0	\$0
ROW	\$0	\$0	\$0	\$0	\$0	\$0	\$0	\$0	\$0
Subtotal	\$668	\$0	\$668	\$0	\$668	\$0	\$668	\$0	\$2,672
			, ,						
Total	\$668	\$0	\$668	\$0	\$668	\$0	\$668	\$0	\$2,672

Page 231 of 470 2019-2022



Small Urban Transit Systems - Operating Assistance

TIP ID 40-0104-61 Year of Operation Ongoing

Agency MTA - Transit Project Type Operating assistance

Project Category Transit Functional Class NA

Conformity Status Exempt Physical Data NA

CIP or CTP ID(s) NA Est. Total Cost \$2,376,000

Description:

Operating assistance to small urban transit systems throughout the Baltimore region. Transit agencies eligible for funding include Carroll Transit System.

Costs generally associated with operating assistance can include utilities, miscellaneous equipment, fuel/oil, and driver, maintenance staff, and administrative salaries.

Justification:

Small urban transit operating assistance will enable transportation systems to finance the operation of their services.

Connection to Long-Range Transportation Planning Goals:

3.A Improve Accessibility -- Increase transportation alternatives for all segments of the population. 5.A Conserve and Enhance the Environment -- Provide alternatives to single-occupant passenger vehicles / apply emission reduction technologies.



MTA - Transit

2019 - 2022 Transportation Improvement Program

Transit

Small Urban Transit Systems - Operating Assistance

(Funding in Thousands)

Section 5307 Urbanized Area Formula Program (funding for operating projects)

Phase	FY 2019 Federal Funds	FY 2019 Matching Funds	FY 2020 Federal Funds	FY 2020 Matching Funds	FY 2021 Federal Funds	FY 2021 Matching Funds	FY 2022 Federal Funds	FY 2022 Matching Funds	Total Four-Year Funding Request
CON	\$0	\$0	\$0	\$0	\$0	\$0	\$0	\$0	\$0
OTH	\$297	\$297	\$297	\$297	\$297	\$297	\$297	\$297	\$2,376
PE	\$0	\$0	\$0	\$0	\$0	\$0	\$0	\$0	\$0
PP	\$0	\$0	\$0	\$0	\$0	\$0	\$0	\$0	\$0
ROW	\$0	\$0	\$0	\$0	\$0	\$0	\$0	\$0	\$0
Subtotal	\$297	\$297	\$297	\$297	\$297	\$297	\$297	\$297	\$2,376
			, 1						
Total	\$297	\$297	\$297	\$297	\$297	\$297	\$297	\$297	\$2,376

Page 233 of 470 2019-2022



Kirk Bus Facility Replacement - Phase 1 & 2

TIP ID 40-1203-65 **Year of Operation** 2021

Agency MTA - Transit Project Type Rehabilitation of facilities

Project Category Transit Functional Class NA

Conformity Status Exempt Physical Data NA

CIP or CTP ID(s) 0705 Est. Total Cost \$153,000,000

Description:

Approximately 163 buses are stored, operated and maintained at the Kirk Division Bus Facility. Operations include preventive bus maintenance, inspections, heavy repairs, fueling, washing, administration, operator support facilities and dispatching. Phase I is the construction of a 100,000 square foot state-of-the-art, sustainable design, energy-efficient/green technology building that will house maintenance work to be performed in an enclosed environment, thereby enabling MTA to better control noise, exhaust fumes and visibility of the buses to the surrounding community. Phase II is the construction of a similar building to store buses overnight.

Note: In addition to the matching funds listed, MTA has committed \$52.4 million in state dollars. **Justification:**

The current facility supports 14 bus routes operating in Baltimore City and Baltimore County and was built over 65 years ago and cannot accommodate MTA's modern fleet or hybrid and articulated buses. A new facility is required to ensure efficient transit traffic and parking. MTA has worked with the community for many years to develop a plan to modernize the Kirk Bus Facility. Phase 1 completed; Phase 2 year of completion - 2021.

Connection to Long-Range Transportation Planning Goals:

- 2.E Improve and Maintain the Existing Infrastructure -- Improve the condition of transit infrastructure and stations/stops.
- 5.D Conserve and Enhance the Environment -- Reduce greenhouse gas emissions in accordance with state and local sustainability and climate change plans.



Page 234 of 470 2019-2022

2019 - 2022 Transportation Improvement Program

Transit

Kirk Bus Facility Replacement - Phase 1 & 2

(Funding in Thousands)

Section 5307 Urbanized Area Formula Program (funding for capital projects)

FY 2019 Federal Funds	FY 2019 Matching Funds	FY 2020 Federal Funds	FY 2020 Matching Funds	FY 2021 Federal Funds	FY 2021 Matching Funds	FY 2022 Federal Funds	FY 2022 Matching Funds	Total Four-Year Funding Request
\$9,899	\$2,475	\$0	\$0	\$17,173	\$4,293	\$0	\$0	\$33,840
\$0	\$0	\$0	\$0	\$0	\$0	\$0	\$0	\$0
\$0	\$0	\$0	\$0	\$0	\$0	\$0	\$0	\$0
\$0	\$0	\$0	\$0	\$0	\$0	\$0	\$0	\$0
\$0	\$0	\$0	\$0	\$0	\$0	\$0	\$0	\$0
\$9,899	\$2,475	\$0	\$0	\$17,173	\$4,293	\$0	\$0	\$33,840
\$9.899	\$2.475	- so	\$0	\$17.173	\$4,293	\$0	\$0	\$33,840
	Federal Funds \$9,899 \$0 \$0 \$0 \$0	Federal Funds Matching Funds \$9,899 \$2,475 \$0 \$0 \$0 \$0 \$0 \$0 \$0 \$0 \$0 \$0 \$0 \$0 \$0 \$0 \$9,899 \$2,475	Federal Funds Matching Funds Federal Funds \$9,899 \$2,475 \$0 \$0 \$0 \$0 \$0 \$0 \$0 \$0 \$0 \$0 \$0 \$0 \$0 \$0 \$0 \$0 \$0 \$0 \$0 \$9,899 \$2,475 \$0	Federal Funds Matching Funds Federal Funds Matching Funds \$9,899 \$2,475 \$0 \$0 \$0 \$0 \$0 \$0 \$0 \$0 \$0 \$0 \$0 \$0 \$0 \$0 \$0 \$0 \$0 \$0 \$0 \$0 \$0 \$0 \$0 \$0 \$0 \$0 \$9,899 \$2,475 \$0 \$0	Federal Funds Matching Funds Federal Funds Matching Funds Federal Funds \$9,899 \$2,475 \$0 \$0 \$17,173 \$0 \$0 \$0 \$0 \$0 \$0 \$0 \$0 \$0 \$0 \$0 \$0 \$0 \$0 \$0 \$0 \$0 \$0 \$0 \$0 \$0 \$0 \$0 \$0 \$0 \$9,899 \$2,475 \$0 \$0 \$17,173	Federal Funds Matching Funds Federal Funds Matching Funds Federal Funds Matching Funds \$9,899 \$2,475 \$0 \$0 \$17,173 \$4,293 \$0 \$0 \$0 \$0 \$0 \$0 \$0 \$0 \$0 \$0 \$0 \$0 \$0 \$0 \$0 \$0 \$0 \$0 \$0 \$0 \$0 \$0 \$0 \$0 \$0 \$0 \$0 \$0 \$0 \$0 \$0 \$0 \$0 \$0 \$0 \$0 \$9,899 \$2,475 \$0 \$0 \$17,173 \$4,293	Federal Funds Matching Funds Federal Funds Matching Funds Federal Funds Matching Funds Federal Funds \$9,899 \$2,475 \$0 \$0 \$17,173 \$4,293 \$0 \$0 \$0 \$0 \$0 \$0 \$0 \$0 \$0 \$0 \$0 \$0 \$0 \$0 \$0 \$0 \$0 \$0 \$0 \$0 \$0 \$0 \$0 \$0 \$0 \$0 \$0 \$0 \$0 \$0 \$0 \$0 \$0 \$0 \$0 \$0 \$0 \$0 \$0 \$0 \$0 \$0 \$0 \$9,899 \$2,475 \$0 \$0 \$17,173 \$4,293 \$0	Federal Funds Matching Funds Matching Funds Federal Funds Matching Funds Follows \$0 \$

Page 235 of 470 2019-2022



Bus and Rail Preventive Maintenance

TIP ID 40-1204-64 Year of Operation Ongoing

Agency MTA - Transit Project Type Preservation and improvements

Project Category Transit Functional Class NA

Conformity Status Exempt Physical Data NA

CIP or CTP ID(s) NA **Est. Total Cost** \$193,520,000

Description:

Provides preventative maintenance on the Bus, Light Rail and Metro systems to improve safety, reliability and passenger comfort.

Justification:

Regular preventive maintenance on the transit system will allow MTA to provide safe and reliable service. Proper maintenance extends the useful life of transit vehicles.

Connection to Long-Range Transportation Planning Goals:

- 1.C Improve System Safety -- Eliminate hazardous or substandard conditions.
- 2.C Improve and Maintain the Existing Infrastructure -- Maintain/replace transit vehicles.
- 6.A Improve System Security -- Provide security-related features at transit facilities or on transit vehicles.

Page 236 of 470 2019-2022

Transit

Bus and Rail Preventive Maintenance

(Funding in Thousands)

Section 5307 Urbanized Area Formula Program (funding for capital projects)

Phase	FY 2019 Federal Funds	FY 2019 Matching Funds	FY 2020 Federal Funds	FY 2020 Matching Funds	FY 2021 Federal Funds	FY 2021 Matching Funds	FY 2022 Federal Funds	FY 2022 Matching Funds	Total Four-Year Funding Request
CON	\$0	\$0	\$0	\$0	\$0	\$0	\$0	\$0	\$0
OTH	\$16,429	\$4,107	\$15,984	\$3,996	\$15,529	\$3,882	\$15,066	\$3,766	\$78,759
PE	\$0	\$0	\$0	\$0	\$0	\$0	\$0	\$0	\$0
PP	\$0	\$0	\$0	\$0	\$0	\$0	\$0	\$0	\$0
ROW	\$0	\$0	\$0	\$0	\$0	\$0	\$0	\$0	\$0
Subtotal	\$16,429	\$4,107	\$15,984	\$3,996	\$15,529	\$3,882	\$15,066	\$3,766	\$78,759

Section 5337 (State of Good Repair Formula Program)

Phase	FY 2019 Federal Funds	FY 2019 Matching Funds	FY 2020 Federal Funds	FY 2020 Matching Funds	FY 2021 Federal Funds	FY 2021 Matching Funds	FY 2022 Federal Funds	FY 2022 Matching Funds	Total Four-Year Funding Request
CON	\$0	\$0	\$0	\$0	\$0	\$0	\$0	\$0	\$0
OTH	\$22,275	\$5,569	\$22,720	\$5,680	\$23,175	\$5,794	\$23,638	\$5,910	\$114,761
PE	\$0	\$0	\$0	\$0	\$0	\$0	\$0	\$0	\$0
PP	\$0	\$0	\$0	\$0	\$0	\$0	\$0	\$0	\$0
ROW	\$0	\$0	\$0	\$0	\$0	\$0	\$0	\$0	\$0
Subtotal	\$22,275	\$5,569	\$22,720	\$5,680	\$23,175	\$5,794	\$23,638	\$5,910	\$114,761
			1						
Total	\$38,704	\$9,676	\$38,704	\$9,676	\$38,704	\$9,676	\$38,704	\$9,676	\$193,520

Page 237 of 470 2019-2022



Seniors and Individuals with Disabilities

TIP ID 40-1502-69 Year of Operation Ongoing

Agency MTA - Transit Project Type Other

Project Category Transit Functional Class NA

Conformity Status Exempt Physical Data NA

CIP or CTP ID(s) N/A **Est. Total Cost** \$9,360,000

Description:

Capital and operating assistance to non-profit agencies who provide transportation services for the elderly and individuals with disabilities. Non-profit recipients are determined through a competitive selection process and based upon the Baltimore Area Coordinated Public Transit - Human Services Transportation Plan.

Justification:

This program is intended to enhance mobility for seniors and individuals with disabilities by providing capital and operating funds for programs to serve the special needs of transit-dependent populations beyond traditional public transportation services and ADA complementary paratransit services.

Connection to Long-Range Transportation Planning Goals:

3.B Improve Accessibility -- Improve ADA-related conditions for pedestrians / transit riders.



2019 - 2022 Transportation Improvement Program

Transit

Seniors and Individuals with Disabilities

(Funding in Thousands)

Section 5310 Enhanced Mobility of Seniors and Individuals with Disabilities Program

Phase	FY 2019 Federal Funds	FY 2019 Matching Funds	FY 2020 Federal Funds	FY 2020 Matching Funds	FY 2021 Federal Funds	FY 2021 Matching Funds	FY 2022 Federal Funds	FY 2022 Matching Funds	Total Four-Year Funding Request
CON	\$0	\$0	\$0	\$0	\$0	\$0	\$0	\$0	\$0
ОТН	\$3,370	\$1,310	\$0	\$0	\$3,370	\$1,310	\$0	\$0	\$9,360
PE	\$0	\$0	\$0	\$0	\$0	\$0	\$0	\$0	\$0
PP	\$0	\$0	\$0	\$0	\$0	\$0	\$0	\$0	\$0
ROW	\$0	\$0	\$0	\$0	\$0	\$0	\$0	\$0	\$0
Subtotal	\$3,370	\$1,310	\$0	\$0	\$3,370	\$1,310	\$0	\$0	\$9,360
Total	\$3,370	\$1,310	*] \$0	\$0	\$3,370	\$1,310	\$0	\$0	\$9,360

Page 239 of 470 2019-2022



Urban Transit Systems - Operating Assistance

TIP ID 40-1603-61 Year of Operation Ongoing

Agency MTA - Transit Project Type Operating assistance

Project Category Transit Functional Class NA

Conformity Status Exempt Physical Data NA

CIP or CTP ID(s) N/A **Est. Total Cost** \$13,008,000

Description:

Operating assistance to urban transit systems throughout the Aberdeen/Bel Air North/Bel Air South Urbanized Area. Transit agencies eligible for funding include Harford County Transportation Services.

Costs generally associated with operating assistance can include utilities, miscellaneous equipment, fuel/oil, and driver, maintenance staff, and administrative salaries.

Justification:

Urban transit operating assistance will enable transportation systems to finance the operation of their services.

Connection to Long-Range Transportation Planning Goals:

3.A Improve Accessibility -- Increase transportation alternatives for all segments of the population. 5.A Conserve and Enhance the Environment -- Provide alternatives to single-occupant passenger vehicles / apply emission reduction technologies.



Page 240 of 470 2019-2022

MTA - Transit

2019 - 2022 Transportation Improvement Program

Transit

Urban Transit Systems - Operating Assistance

(Funding in Thousands)

Section 5307 Urbanized Area Formula Program (funding for operating projects)

Phase	FY 2019 Federal Funds	FY 2019 Matching Funds	FY 2020 Federal Funds	FY 2020 Matching Funds	FY 2021 Federal Funds	FY 2021 Matching Funds	FY 2022 Federal Funds	FY 2022 Matching Funds	Total Four-Year Funding Request
CON	\$0	\$0	\$0	\$0	\$0	\$0	\$0	\$0	\$0
ОТН	\$1,626	\$1,626	\$1,626	\$1,626	\$1,626	\$1,626	\$1,626	\$1,626	\$13,008
PE	\$0	\$0	\$0	\$0	\$0	\$0	\$0	\$0	\$0
PP	\$0	\$0	\$0	\$0	\$0	\$0	\$0	\$0	\$0
ROW	\$0	\$0	\$0	\$0	\$0	\$0	\$0	\$0	\$0
Subtotal	\$1,626	\$1,626	\$1,626	\$1,626	\$1,626	\$1,626	\$1,626	\$1,626	\$13,008
			, 1						
Total	\$1,626	\$1,626	\$1,626	\$1,626	\$1,626	\$1,626	\$1,626	\$1,626	\$13,008

Page 241 of 470 2019-2022



Agencywide System Preservation and Improvement

TIP ID 40-1801-64 Year of Operation Ongoing

Agency MTA - Transit Project Type Preservation and improvements

Project Category Transit Functional Class NA

Conformity Status Exempt Physical Data NA

CIP or CTP ID(s) Multiple Est. Total Cost \$20,245,000


Description:

This is an ongoing project to rehabilitate agency-wide facilities, systems, and infrastructure, including elevator and escalator upgrades, roofing, park-and-ride lots, concrete bus loops, drainage corrections, bridge and subway inspections, signage improvements, a treasury fare collection system, and a transit asset management system.

In addition to the matching funds listed, MTA has committed \$80.4 million in state dollars.

Justification:

The associated projects support regional management and operation initiatives to improve service, safety, and assure the preservation of infrastructure agency-wide.



Connection to Long-Range Transportation Planning Goals:

- 1.B Improve System Safety -- Apply safety-related management and operations techniques.
- 2.A Improve and Maintain the Existing Infrastructure -- Improve the condition of roadway systems (pavement, bridges, tunnels).
- 2.E Improve and Maintain the Existing Infrastructure -- Improve the condition of transit infrastructure and stations/stops.

Page 242 of 470 2019-2022

MTA - Transit 2019 - 2022 Transportation Improvement Program

Transit

Agencywide System Preservation and Improvement

(Funding in Thousands)

Section 5307 Urbanized Area Formula Program (funding for capital projects)

Phase	FY 2019 Federal Funds	FY 2019 Matching Funds	FY 2020 Federal Funds	FY 2020 Matching Funds	FY 2021 Federal Funds	FY 2021 Matching Funds	FY 2022 Federal Funds	FY 2022 Matching Funds	Total Four-Year Funding Request
CON	\$7,429	\$1,857	\$6,074	\$1,519	\$2,693	\$673	\$0	\$0	\$20,245
OTH	\$0	\$0	\$0	\$0	\$0	\$0	\$0	\$0	\$0
PE	\$0	\$0	\$0	\$0	\$0	\$0	\$0	\$0	\$0
PP	\$0	\$0	\$0	\$0	\$0	\$0	\$0	\$0	\$0
ROW	\$0	\$0	\$0	\$0	\$0	\$0	\$0	\$0	\$0
Subtotal	\$7,429	\$1,857	\$6,074	\$1,519	\$2,693	\$673	\$0	\$0	\$20,245
Total	\$7,429	\$1,857	\$6,074	\$1,519	\$2,693	\$673	\$0	\$0	\$20,245

Page 243 of 470 2019-2022



Bus System Preservation and Improvement

TIP ID 40-1803-64 Year of Operation Ongoing

Agency MTA - Transit Project Type Preservation and improvements

Project Category Transit Functional Class NA

Conformity Status Exempt Physical Data NA

CIP or CTP ID(s) Multiple Est. Total Cost \$3,227,000

Description:


This is an ongoing project to rehabilitate bus facilities and infrastructure, including operating division and MTA offices. This ongoing project also includes funding for the BaltimoreLink project to include Bus Link Transit Hubs and Bus Link Transit Signal Priority. In addition to the matching funds listed, MTA has committed \$10.6 million in state dollars.

Justification:

The associated projects support regional management and operation initiatives to improve service, safety, and the preservation of the Bus system.

Connection to Long-Range Transportation Planning Goals:

- 2.C Improve and Maintain the Existing Infrastructure -- Maintain/replace transit vehicles.
- 2.E Improve and Maintain the Existing Infrastructure -- Improve the condition of transit infrastructure and stations/stops.
- 3.A Improve Accessibility -- Increase transportation alternatives for all segments of the population.



MTA - Transit

2019 - 2022 Transportation Improvement Program

Transit

Bus System Preservation and Improvement

(Funding in Thousands)

Section 5307 Flex (STBG funds flexed to Section 5307)

Phase	FY 2019 Federal Funds	FY 2019 Matching Funds	FY 2020 Federal Funds	FY 2020 Matching Funds	FY 2021 Federal Funds	FY 2021 Matching Funds	FY 2022 Federal Funds	FY 2022 Matching Funds	
CON	\$2,067	\$517	\$514	\$129	\$0	\$0	\$0	\$0	\$3,227
OTH	\$0	\$0	\$0	\$0	\$0	\$0	\$0	\$0	\$0
PE	\$0	\$0	\$0	\$0	\$0	\$0	\$0	\$0	\$0
PP	\$0	\$0	\$0	\$0	\$0	\$0	\$0	\$0	\$0
ROW	\$0	\$0	\$0	\$0	\$0	\$0	\$0	\$0	\$0
Subtotal	\$2,067	\$517	\$514	\$129	\$0	\$0	\$0	\$0	\$3,227
Total	\$2,067	\$517	\$514	\$129	\$0	\$0	\$0	\$0	\$3,227

Page 245 of 470 2019-2022



Metro and Light Rail Rolling Stock Overhauls and Replacement

TIP ID 40-1804-63 Year of Operation Ongoing

Agency MTA - Transit Project Type Fleet improvement

Project Category Transit Functional Class NA

Conformity Status Exempt Physical Data NA

CIP or CTP ID(s) Multiple Est. Total Cost \$225,791,000

Description:

The Metro Railcar fleet consists of 90 cars that have surpassed the 30-year design life. Replacement of the railcar fleet will provide passengers with enhanced comfort, conveniences, and ensure improved reliability. The Light Rail vehicle fleet will require the plan and design of maintenance objectives to perform a 15-year inspection of the major and sub-assemblies of the original 35-vehicle fleet. The inspections will identify and remedy all obsolete parts issues in order to overhaul the major and sub-assemblies according to manufacturer recommendations and facilitate any modifications deemed necessary by engineering or OEM for 15-year maintenance. The first vehicles were placed back in service in 2015, and the last vehicle will be placed back in service in 2020. In addition to the matching funds listed, MTA has committed \$147.2 million in state dollars.

Justification:

The replacement of Metro vehicles and the Signaling System with modern and reliable equipment will enhance passenger comfort, ensure better reliability and offer improved safety. The MTA's Metro Signaling System consists of a double tracked train controlled signaling system that is 15 miles long. The Metro train control system was installed in three phases and the oldest section is currently 30 yrs old. The Automatic Train Protection system is currently experiencing reliability issues due to its age and parts obsolescence thus increasing maintainability issues across its various systems and sub-systems. The replacement of the Signaling System with modern, reliable equipment will enhance passenger comfort, ensure better reliability and offer improved safety. Light rail fleet overhaul is designed to reduce system failures and improve reliability and service.

Connection to Long-Range Transportation Planning Goals:

- 1.C Improve System Safety -- Eliminate hazardous or substandard conditions.
- 2.C Improve and Maintain the Existing Infrastructure -- Maintain/replace transit vehicles.
- 6.A Improve System Security -- Provide security-related features at transit facilities or on transit vehicles.



Page 246 of 470 2019-2022

Transit

Metro and Light Rail Rolling Stock Overhauls and Replacement

(Funding in Thousands)

Section 5307 Urbanized Area Formula Program (funding for capital projects)

MTA - Transit

Phase	FY 2019 Federal Funds	FY 2019 Matching Funds	FY 2020 Federal Funds	FY 2020 Matching Funds	FY 2021 Federal Funds	FY 2021 Matching Funds	FY 2022 Federal Funds	FY 2022 Matching Funds	Total Four-Year Funding Request
CON	\$5,441	\$1,360	\$539	\$135	\$12,848	\$3,212	\$20,848	\$5,212	\$49,595
OTH	\$0	\$0	\$0	\$0	\$0	\$0	\$0	\$0	\$0
PE	\$0	\$0	\$0	\$0	\$0	\$0	\$0	\$0	\$0
PP	\$0	\$0	\$0	\$0	\$0	\$0	\$0	\$0	\$0
ROW	\$0	\$0	\$0	\$0	\$0	\$0	\$0	\$0	\$0
Subtotal	\$5,441	\$1,360	\$539	\$135	\$12,848	\$3,212	\$20,848	\$5,212	\$49,595

Page 247 of 470 2019-2022



Metro and Light Rail Rolling Stock Overhauls and Replacement

(Funding in Thousands)

Section 5307 Flex (STBG funds flexed to Section 5307)

Phase	FY 2019 Federal Funds	FY 2019 Matching Funds	FY 2020 Federal Funds	FY 2020 Matching Funds	FY 2021 Federal Funds	FY 2021 Matching Funds	FY 2022 Federal Funds	FY 2022 Matching Funds	Total Four-Year Funding Request
CON	\$4,027	\$1,007	\$26,883	\$6,721	\$0	\$0	\$0	\$0	\$38,638
OTH	\$0	\$0	\$0	\$0	\$0	\$0	\$0	\$0	\$0
PE	\$0	\$0	\$0	\$0	\$0	\$0	\$0	\$0	\$0
PP	\$0	\$0	\$0	\$0	\$0	\$0	\$0	\$0	\$0
ROW	\$0	\$0	\$0	\$0	\$0	\$0	\$0	\$0	\$0
Subtotal	\$4,027	\$1,007	\$26,883	\$6,721	\$0	\$0	\$0	\$0	\$38,638

Congestion Mitigation and Air Quality

Phase	FY 2019 Federal Funds	FY 2019 Matching Funds	FY 2020 Federal Funds	FY 2020 Matching Funds	FY 2021 Federal Funds	FY 2021 Matching Funds	FY 2022 Federal Funds	FY 2022 Matching Funds	Total Four-Year Funding Request
CON	\$29,053	\$7,263	\$18,680	\$4,670	\$28,222	\$7,056	\$34,091	\$8,523	\$137,558
OTH	\$0	\$0	\$0	\$0	\$0	\$0	\$0	\$0	\$0
PE	\$0	\$0	\$0	\$0	\$0	\$0	\$0	\$0	\$0
PP	\$0	\$0	\$0	\$0	\$0	\$0	\$0	\$0	\$0
ROW	\$0	\$0	\$0	\$0	\$0	\$0	\$0	\$0	\$0
Subtotal	\$29,053	\$7,263	\$18,680	\$4,670	\$28,222	\$7,056	\$34,091	\$8,523	\$137,558
Total	\$38,521	\$9,630	\$46,102	\$11,526	\$41,070	\$10,268	\$54,939	\$13,735	\$225,791

Page 248 of 470 2019-2022



Metro and Light Rail System Preservation and Improvement

TIP ID 40-1805-64 Year of Operation Ongoing

Agency MTA - Transit Project Type Preservation and improvements

Project Category Transit Functional Class NA

Conformity Status Exempt Physical Data NA

CIP or CTP ID(s) Multiple Est. Total Cost \$32,359,000

Description:


This is an ongoing project to rehabilitate Light Rail and Metro facilities, infrastructure, track, and equipment. In addition to the matching funds listed, MTA has committed \$209.3 million in state dollars.

Justification:

The associated projects support regional management and operation initiatives to improve service and safety and assure the preservation of the Light Rail and Metro system.

Connection to Long-Range Transportation Planning Goals:

- 2.C Improve and Maintain the Existing Infrastructure -- Maintain/replace transit vehicles.
- 2.E Improve and Maintain the Existing Infrastructure -- Improve the condition of transit infrastructure and stations/stops.
- 3.G Improve Accessibility -- Improve system connectivity and continuity among modes and across boundaries.



MTA - Transit

2019 - 2022 Transportation Improvement Program

Transit

Metro and Light Rail System Preservation and Improvement

(Funding in Thousands)

Section 5307 Urbanized Area Formula Program (funding for capital projects)

Phase	FY 2019 Federal Funds	FY 2019 Matching Funds	FY 2020 Federal Funds	FY 2020 Matching Funds	FY 2021 Federal Funds	FY 2021 Matching Funds	FY 2022 Federal Funds	FY 2022 Matching Funds	Total Four-Year Funding Request
CON	\$12,658	\$3,165	\$3,286	\$822	\$9,942	\$2,486	\$0	\$0	\$32,359
OTH	\$0	\$0	\$0	\$0	\$0	\$0	\$0	\$0	\$0
PE	\$0	\$0	\$0	\$0	\$0	\$0	\$0	\$0	\$0
PP	\$0	\$0	\$0	\$0	\$0	\$0	\$0	\$0	\$0
ROW	\$0	\$0	\$0	\$0	\$0	\$0	\$0	\$0	\$0
Subtotal	\$12,658	\$3,165	\$3,286	\$822	\$9,942	\$2,486	\$0	\$0	\$32,359
Total	\$12,658	\$3,165	\$3,286	\$822	\$9,942	\$2,486	\$0	\$0	\$32,359

Page 250 of 470 2019-2022

2019-2022



2019 - 2022 Transportation Improvement Program

Rural Transit Systems - Operating Assistance

TIP ID 40-9204-61 Year of Operation Ongoing

Agency MTA - Transit Project Type Operating assistance

Project Category Transit Functional Class NA

Conformity Status Exempt Physical Data NA

CIP or CTP ID(s) None Est. Total Cost \$1,904,000

Description:

Operating assistance to transit systems located in the Baltimore region. Transit agencies eligible for funding include Baltimore County (Baltimore County Office of Aging) and Carroll Transit System.

Costs generally associated with operating assistance can include utilities, miscellaneous equipment, fuel/oil, and driver, maintenance staff, and administrative salaries.

Justification:

Rural transit operating assistance will enable transportation systems to finance the operation of their services.

Connection to Long-Range Transportation Planning Goals:

3.A Improve Accessibility -- Increase transportation alternatives for all segments of the population. 5.A Conserve and Enhance the Environment -- Provide alternatives to single-occupant passenger vehicles / apply emission reduction technologies.



Page 251 of 470

2019 - 2022 Transportation Improvement Program

Transit

Rural Transit Systems - Operating Assistance

(Funding in Thousands)

Section 5311 Nonurbanized Area Formula Program (funding for operating assistance in non-urbanized areas)

Phase	FY 2019 Federal Funds	FY 2019 Matching Funds	FY 2020 Federal Funds	FY 2020 Matching Funds	FY 2021 Federal Funds	FY 2021 Matching Funds	FY 2022 Federal Funds	FY 2022 Matching Funds	Total Four-Year Funding Request
CON	\$0	\$0	\$0	\$0	\$0	\$0	\$0	\$0	\$0
OTH	\$238	\$238	\$238	\$238	\$238	\$238	\$238	\$238	\$1,904
PE	\$0	\$0	\$0	\$0	\$0	\$0	\$0	\$0	\$0
PP	\$0	\$0	\$0	\$0	\$0	\$0	\$0	\$0	\$0
ROW	\$0	\$0	\$0	\$0	\$0	\$0	\$0	\$0	\$0
Subtotal	\$238	\$238	\$238	\$238	\$238	\$238	\$238	\$238	\$1,904
			1						
Total	\$238	\$238	\$238	\$238	\$238	\$238	\$238	\$238	\$1,904

Page 252 of 470 2019-2022

Commuter Rail

MARC Rolling Stock Overhauls and Replacement

TIP ID 70-1501-53 Year of Operation Ongoing

Agency MTA - Commuter Rail Project Type Fleet improvement

Project Category Commuter Rail Functional Class NA

Conformity Status Exempt Physical Data NA

CIP or CTP ID(s) Multiple Est. Total Cost \$38,885,000

Description:

This is an ongoing project for the overhaul and replacement of MARC rolling stock. The overhaul of MARC coaches and locomotives is performed in accordance with "10-year Minor" and "20-year Midlife" schedules and/or the manufacturer's schedule. MARC vehicles will be upgraded with federally-mandated Positive Train Control safety features. In addition to the matching funds listed, MTA has committed \$13.2 million in state dollars.

Justification:

Overhauls will extend the life of mechanical systems and car bodies. This will have the effect of providing safe and reliable vehicles for MARC service while also complying with federally mandated maintenance regulations.

Connection to Long-Range Transportation Planning Goals:

2.C Improve and Maintain the Existing Infrastructure -- Maintain/replace transit vehicles.

Page 253 of 470 2019-2022



Commuter Rail

MARC Rolling Stock Overhauls and Replacement

(Funding in Thousands)

Section 5307 Urbanized Area Formula Program (funding for capital projects)

Phase	FY 2019 Federal Funds	FY 2019 Matching Funds	FY 2020 Federal Funds	FY 2020 Matching Funds	FY 2021 Federal Funds	FY 2021 Matching Funds	FY 2022 Federal Funds	FY 2022 Matching Funds	Total Four-Year Funding Request
CON	\$0	\$0	\$0	\$0	\$434	\$109	\$75	\$19	\$637
OTH	\$0	\$0	\$0	\$0	\$0	\$0	\$0	\$0	\$0
PE	\$0	\$0	\$0	\$0	\$0	\$0	\$0	\$0	\$0
PP	\$0	\$0	\$0	\$0	\$0	\$0	\$0	\$0	\$0
ROW	\$0	\$0	\$0	\$0	\$0	\$0	\$0	\$0	\$0
Subtotal	\$0	\$0	\$0	\$0	\$434	\$109	\$75	\$19	\$637

Page 254 of 470 2019-2022

Commuter Rail

MARC Rolling Stock Overhauls and Replacement

(Funding in Thousands)

Section 5337 (State of Good Repair Formula Program)

FY 2019 Federal Funds	FY 2019 Matching Funds	FY 2020 Federal Funds	FY 2020 Matching Funds	FY 2021 Federal Funds	FY 2021 Matching Funds	FY 2022 Federal Funds	FY 2022 Matching Funds	Total Four-Year Funding Request
\$10,877	\$2,719	\$14,441	\$3,610	\$2,920	\$730	\$2,361	\$590	\$38,248
\$0	\$0	\$0	\$0	\$0	\$0	\$0	\$0	\$0
\$0	\$0	\$0	\$0	\$0	\$0	\$0	\$0	\$0
\$0	\$0	\$0	\$0	\$0	\$0	\$0	\$0	\$0
\$0	\$0	\$0	\$0	\$0	\$0	\$0	\$0	\$0
\$10,877	\$2,719	\$14,441	\$3,610	\$2,920	\$730	\$2,361	\$590	\$38,248
\$10.877	\$2.719	\$14.441	\$3.610	\$3.354	\$839	\$2.436	\$609	\$38,885
	Federal Funds \$10,877 \$0 \$0 \$0 \$0	Federal Funds Matching Funds \$10,877 \$2,719 \$0 \$0 \$0 \$0 \$0 \$0 \$0 \$0 \$0 \$0 \$0 \$0 \$10,877 \$2,719	Federal Funds Matching Funds Federal Funds \$10,877 \$2,719 \$14,441 \$0 \$0 \$0 \$0 \$0 \$0 \$0 \$0 \$0 \$0 \$0 \$0 \$0 \$0 \$0 \$0 \$0 \$0 \$10,877 \$2,719 \$14,441	Federal Funds Matching Funds Federal Funds Matching Funds \$10,877 \$2,719 \$14,441 \$3,610 \$0 \$0 \$0 \$0 \$0 \$0 \$0 \$0 \$0 \$0 \$0 \$0 \$0 \$0 \$0 \$0 \$0 \$0 \$0 \$0 \$0 \$0 \$0 \$0 \$10,877 \$2,719 \$14,441 \$3,610	Federal Funds Matching Funds Federal Funds Matching Funds Federal Funds \$10,877 \$2,719 \$14,441 \$3,610 \$2,920 \$0 \$0 \$0 \$0 \$0 \$0 \$0 \$0 \$0 \$0 \$0 \$0 \$0 \$0 \$0 \$0 \$0 \$0 \$0 \$0 \$0 \$0 \$0 \$0 \$0 \$10,877 \$2,719 \$14,441 \$3,610 \$2,920	Federal Funds Matching Funds Federal Funds Matching Funds Federal Funds Matching Funds \$10,877 \$2,719 \$14,441 \$3,610 \$2,920 \$730 \$0 \$0 \$0 \$0 \$0 \$0 \$0 \$0 \$0 \$0 \$0 \$0 \$0 \$0 \$0 \$0 \$0 \$0 \$0 \$0 \$0 \$0 \$0 \$0 \$0 \$0 \$0 \$0 \$0 \$0 \$0 \$0 \$0 \$0 \$0 \$0 \$10,877 \$2,719 \$14,441 \$3,610 \$2,920 \$730	Federal Funds Matching Funds Federal Funds Matching Funds Federal Funds Matching Funds Federal Funds \$10,877 \$2,719 \$14,441 \$3,610 \$2,920 \$730 \$2,361 \$0 \$0 \$0 \$0 \$0 \$0 \$0 \$0 \$0 \$0 \$0 \$0 \$0 \$0 \$0 \$0 \$0 \$0 \$0 \$0 \$0 \$0 \$0 \$2,361 \$2,361 \$2,361 \$2,361 \$2,361 \$2,361 \$2,361 \$2,361 \$2,361 \$2,361 \$2,361 \$2,361 \$2,361 \$2,361 \$2,3	Federal Funds Matching Funds Matching Funds Federal Funds Funds Federal Funds Federal Funds Funds Federal Funds Funds Federal Funds Funds

Page 255 of 470 2019-2022



MARC Improvements

TIP ID 70-1502-54 Year of Operation Ongoing

Agency MTA - Commuter Rail Project Type Preservation and improvements

Project Category Commuter Rail Functional Class NA

Conformity Status Exempt Physical Data NA

CIP or CTP ID(s) Multiple Est. Total Cost \$40,895,000

Description:

This project provides funding to implement ongoing improvements derived from the MARC Master Plan and Amtrak/CSX Operating Agreements. Projects include: improvements to the Penn line, improvements to the Brunswick and Camden lines, system-wide parking lot improvements, the design, procurement, and installation of an ADA compliant public address system at all MARC stations on the Brunswick, Camden, and Penn lines, implementation and development of Positive Train Control for MARC, implementation of an audio/visual warning system for approaching MARC trains, and the collaborative cost-sharing arrangement to advance development of the Northeast corridor infrastructure. In addition to the matching funds listed, MTA has committed \$15.4 million in state dollars.

Justification:

Investments in passenger rail corridor infrastructure improvements are necessary to maintain/improve the safety and quality of MARC infrastructure.

Connection to Long-Range Transportation Planning Goals:

- 1.C Improve System Safety -- Eliminate hazardous or substandard conditions.
- 2.E Improve and Maintain the Existing Infrastructure -- Improve the condition of transit infrastructure and stations/stops.
- 3.G Improve Accessibility -- Improve system connectivity and continuity among modes and across boundaries.

Page 256 of 470 2019-2022

MTA - Commuter Rail

2019 - 2022 Transportation Improvement Program

Commuter Rail

MARC Improvements

(Funding in Thousands)

Section 5307 Urbanized Area Formula Program (funding for capital projects)

Phase	FY 2019 Federal Funds	FY 2019 Matching Funds	FY 2020 Federal Funds	FY 2020 Matching Funds	FY 2021 Federal Funds	FY 2021 Matching Funds	FY 2022 Federal Funds	FY 2022 Matching Funds	Total Four-Year Funding Request
CON	\$0	\$0	\$243	\$61	\$1,187	\$297	\$2,412	\$603	\$4,803
OTH	\$0	\$0	\$0	\$0	\$0	\$0	\$0	\$0	\$0
PE	\$0	\$0	\$0	\$0	\$0	\$0	\$0	\$0	\$0
PP	\$0	\$0	\$0	\$0	\$0	\$0	\$0	\$0	\$0
ROW	\$0	\$0	\$0	\$0	\$0	\$0	\$0	\$0	\$0
Subtotal	\$0	\$0	\$243	\$61	\$1,187	\$297	\$2,412	\$603	\$4,803

Page 257 of 470 2019-2022

Commuter Rail

MARC Improvements

(Funding in Thousands)

Section 5337 (State of Good Repair Formula Program)

Phase	FY 2019 Federal Funds	FY 2019 Matching Funds	FY 2020 Federal Funds	FY 2020 Matching Funds	FY 2021 Federal Funds	FY 2021 Matching Funds	FY 2022 Federal Funds	FY 2022 Matching Funds	Total Four-Year Funding Request
CON	\$4,104	\$1,026	\$4,973	\$1,243	\$10,154	\$2,538	\$9,643	\$2,411	\$36,092
OTH	\$0	\$0	\$0	\$0	\$0	\$0	\$0	\$0	\$0
PE	\$0	\$0	\$0	\$0	\$0	\$0	\$0	\$0	\$0
PP	\$0	\$0	\$0	\$0	\$0	\$0	\$0	\$0	\$0
ROW	\$0	\$0	\$0	\$0	\$0	\$0	\$0	\$0	\$0
Subtotal	\$4,104	\$1,026	\$4,973	\$1,243	\$10,154	\$2,538	\$9,643	\$2,411	\$36,092
Total	\$4,104	\$1,026	\$5,216	\$1,304	\$11,341	\$2,835	\$12,055	\$3,014	\$40,895

Page 258 of 470 2019-2022



MARC Facilities

TIP ID 70-1503-55 Year of Operation Ongoing

Agency MTA - Commuter Rail Project Type Rehabilitation of facilities

Project Category Commuter Rail Functional Class NA

Conformity Status Exempt Physical Data NA

CIP or CTP ID(s) Multiple Est. Total Cost \$62,822,000

Description:

1) Procure Riverside Maintenance Facility, which CSXT has offered to sell to MTA. Maintenance activities for equipment on the MARC Camden Line would then be under direct control of MARC. MTA & CSX are iointly working with MDE to remediate hazardous material contamination.

2) BWI Garage - Comprehensive structural inspection of garages 1 & 2, w/ design & construction of recommended structural repairs and repairs to mechanical, plumbing, fire protection and electrical systems & elevators.

- 3) MARC Martin State Airport Purchase private property & construct 2 additional storage tracks.
- 4) BWI Station Improvements Renovation of BWI Station


Justification:

- 1) Space needed in the Baltimore region for MARC train maintenance and storage.
- 2) Repairs will extend the useful life of the garages and support continued ridership on the MARC system from this location.
- 3) Space needed in the Baltimore region for MARC train maintenance and storage.
- 4) BWI Station is in need of renovation to maintain a state of good repair.

Note: In addition to the matching funds listed, MTA has committed \$6.8 million in state dollars.

Connection to Long-Range Transportation Planning Goals:

- 1.C Improve System Safety -- Eliminate hazardous or substandard conditions.
- 2.E Improve and Maintain the Existing Infrastructure -- Improve the condition of transit infrastructure and stations/stops.
- 3.B Improve Accessibility -- Improve ADA-related conditions for pedestrians / transit riders.



Page 259 of 470

Commuter Rail

MARC Facilities

(Funding in Thousands)

Section 5337 (State of Good Repair Formula Program)

Phase	FY 2019 Federal Funds	FY 2019 Matching Funds	FY 2020 Federal Funds	FY 2020 Matching Funds	FY 2021 Federal Funds	FY 2021 Matching Funds	FY 2022 Federal Funds	FY 2022 Matching Funds	Total Four-Year Funding Request
CON	\$5,530	\$1,383	\$497	\$124	\$13,580	\$3,395	\$11,068	\$2,767	\$38,344
ОТН	\$0	\$0	\$0	\$0	\$0	\$0	\$0	\$0	\$0
PE	\$0	\$0	\$0	\$0	\$0	\$0	\$0	\$0	\$0
PP	\$0	\$0	\$0	\$0	\$0	\$0	\$0	\$0	\$0
ROW	\$0	\$0	\$0	\$0	\$0	\$0	\$0	\$0	\$0
Subtotal	\$5,530	\$1,383	\$497	\$124	\$13,580	\$3,395	\$11,068	\$2,767	\$38,344
			1						
Total	\$5,530	\$1,383	\$497	\$124	\$13,580	\$3,395	\$11,068	\$2,767	\$38,344

Page 260 of 470 2019-2022