Baltimore Region FY 2019-2022 Transportation Improvement Program (TIP)





*DRAFT

DEVELOPED BY THE BALTIMORE METROPOLITAN PLANNING ORGANIZATION

CITY OF ANNAPOLIS • ANNE ARUNDEL COUNTY • BALTIMORE CITY • BALTIMORE COUNTY CARROLL COUNTY • HARFORD COUNTY • HOWARD COUNTY • QUEEN ANNE'S COUNTY • HARFORD TRANSIT ND DEPARTMENT OF TRANSPORTATION • MD DEPARTMENT OF THE ENVIRONMENT • MD DEPARTMENT OF PLANNING • MD TRANSIT ADMINISTRATION

Baltimore Metropolitan Council

June 2018



Baltimore Metropolitan Council

What is the TIP?

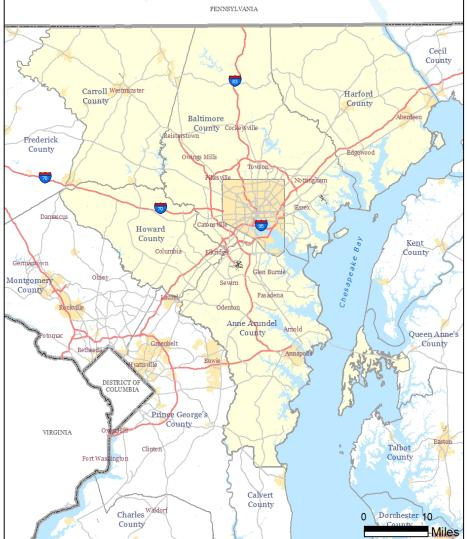
- Projects programmed for funding in any of the next four fiscal years
 - Federally funded projects
 - Regionally significant, non-federally funded projects
- Types of Projects: highway, transit, bicycle, pedestrian, management & operations
- Translates recommendations from the long-range plan, *Maximize2040,* into a short-term program of improvements
 - Capacity improvements identified individually
 - System preservation and system operations projects
 - All TIP projects reviewed for consistency with *Maximize2040*, including year of operation and design concept and scope





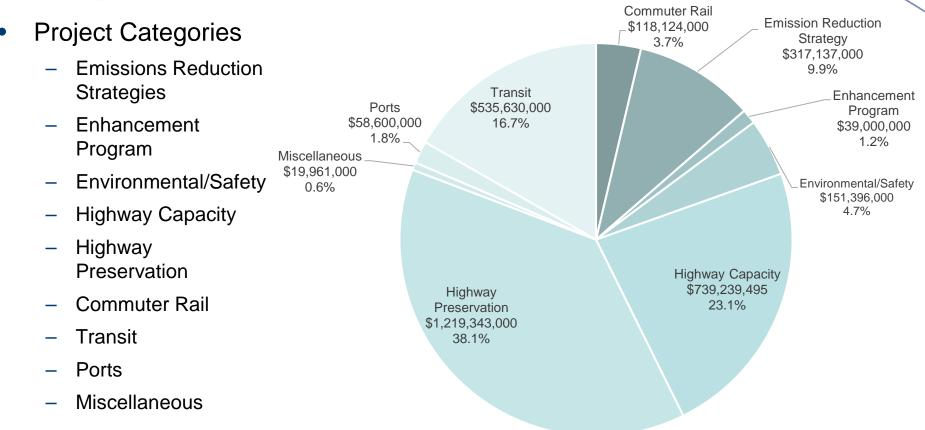
How are Projects Organized in the TIP?

- Organized first by sponsoring agency:
 - Local Jurisdictions:
 - Anne Arundel County
 - o Baltimore City
 - o Baltimore County
 - Carroll County
 - Harford County
 - Howard County
 - Queen Anne's County
 - State Agencies:
 - Maryland Transportation Authority
 - o Maryland Transit Administration
 - o Office of the Secretary
 - o State Highway Administration



Baltimore Metropolitan Council

How are Projects Organized in the TIP?







Draft 19-22 TIP

- 128 Projects
- 4 new projects
- \$3.20 billion
 - Federal: \$2.22 billion
 - Matching: \$.98 billion



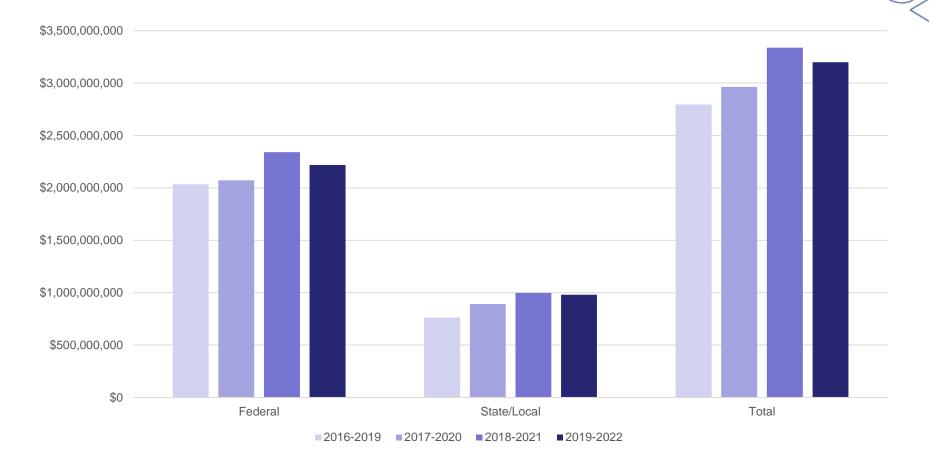
BALTIMORE REGION TRANSPORTATION IMPROVEMENT PROGRAM 2019-2022



DEVELOPED BY THE BALTIMORE METROPOLITAN PLANNING ORGANIZATION CITY OF ANNAPOLIS + ANNE ARUNDEL COUNTY + BALTIMORE CITY + BALTIMORE COUNTY CARROLL COUNTY + HARFORD COUNTY + HOWARD COUNTY + USE ANNIES COUNTY + HARFORD TRANSI MD DEPARTMENT OF TRANSPORTATION + MD DEPARTMENT OF THE ENVIRONMENT + MD DEPARTMENT OF PLANNING + MD TRANSIT ADMINISTRATION



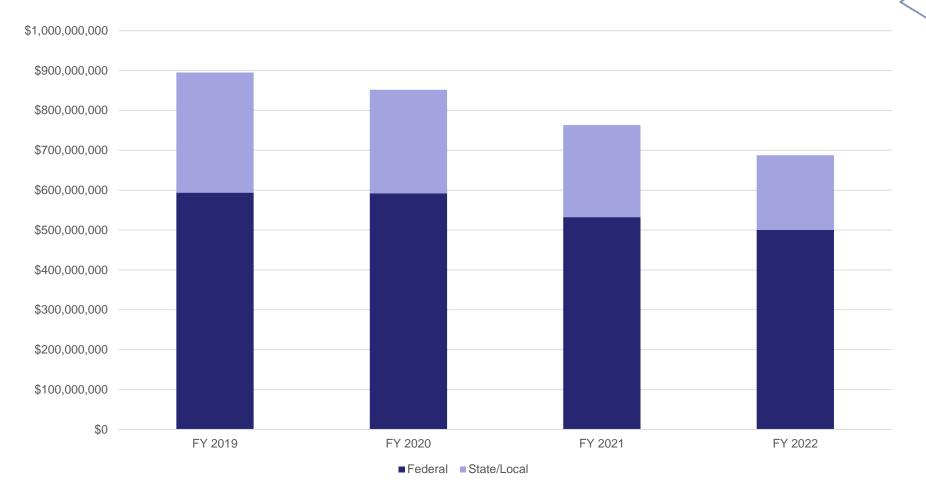
Comparison of Total Funds Programmed in the 2016, 2017, 2018 and 2019 TIPs







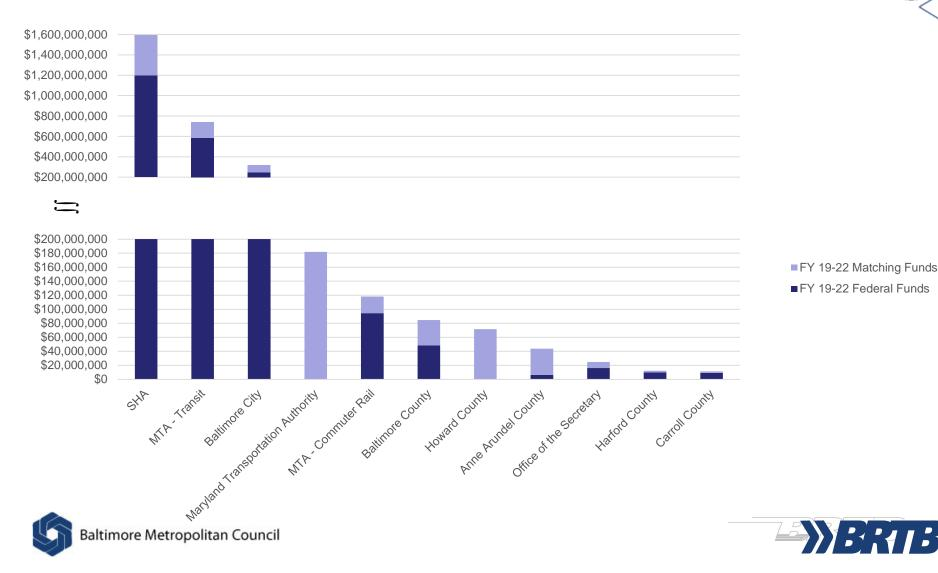
Distribution of 2019-2022 TIP Funding by Fiscal Year







Distribution of Federal and Matching Funds in the 2019-2022 TIP by Implementing Agency



Draft 19-22 TIP

Number of Projects by Category

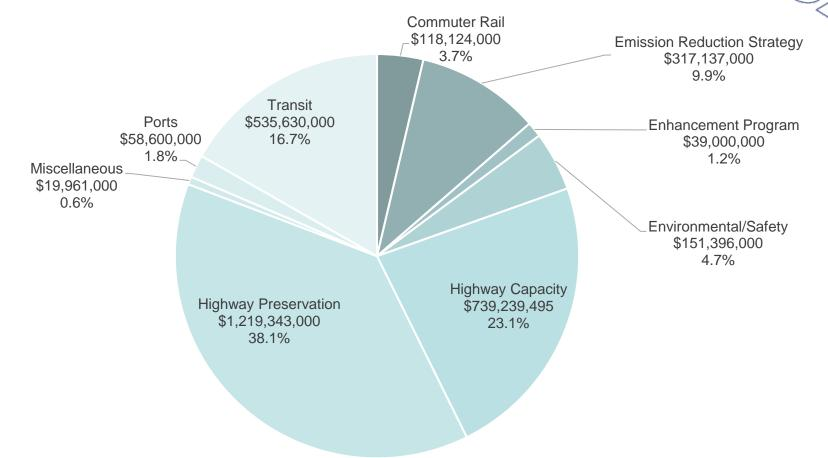
Project Category	Number of Projects			
Highway Preservation	70			
Highway Capacity	25			
Transit	10			
Emission Reduction Strategy	7			
Miscellaneous	6			
Environmental/Safety	3			
Commuter Rail	3			
Enhancement Program	2			
Ports	2			
Total	128			





Draft 19-22 TIP

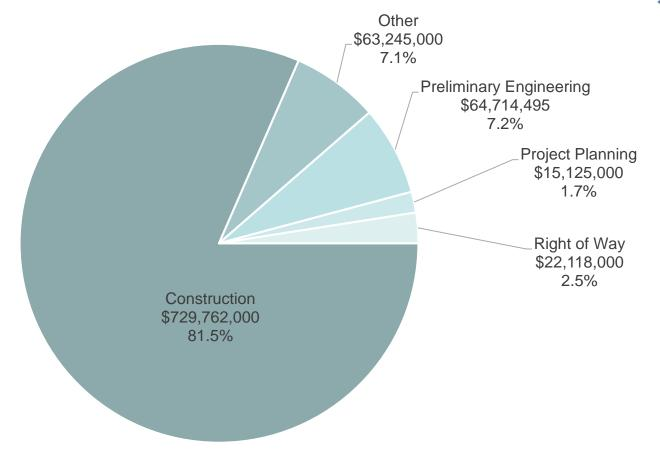
Percentage of Total Funding by Project Category







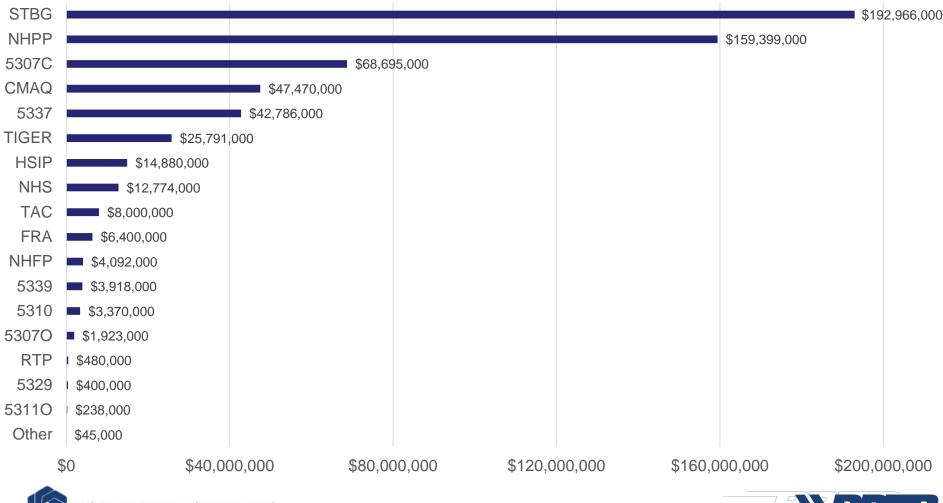
Distribution of FY 2019 Funding by Project Phase







Distribution of FY 2019 Federal Fund Requests by Fund Source







Draft 19-22 TIP: New Projects

Baltimore City

• Capital Project Delivery Services (12-1901-99)

Baltimore County

• Mid-Atlantic Multimodal Transportation Hub (13-1901-83)

Howard County

 US 29/Broken Land Parkway Interchange and North South Connector Road (16-1901-42)

Office of the Secretary

• Baltimore-Washington Superconducting Maglev Project (90-1901-99)





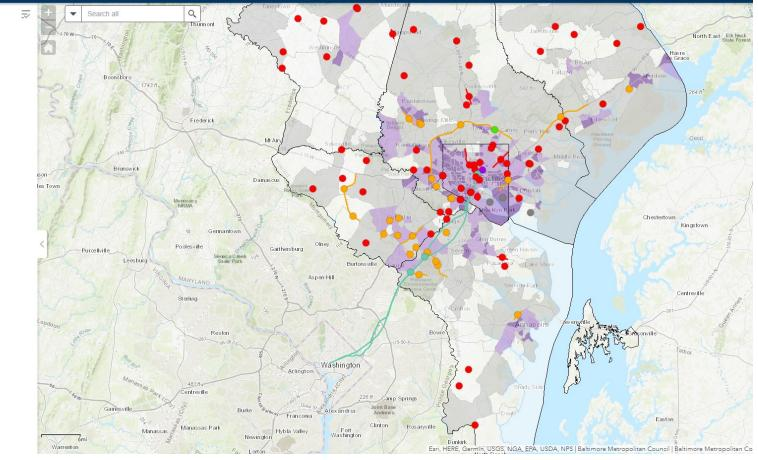
Interactive Project Map

https://bit.ly/2JIK28A)

2019-2022 TIP Project Viewer



- ▶ Carless Population
- ▶ Limited English Proficiency
- ▶ Disabled Population









Maryland Transit Administration (MTA)

	FY 2019 Federal	FY 2019 Matching	FY 2019 Total	FY 2019- 2022 Federal	FY 2019- 2022 Matching	FY 2019- 2022 Total
5307C: Capital requests in urbanized areas including bus purchases, replacements, and preventive maintenance	\$68,695,000	\$17,174,000	\$85,869,000	\$291,916,000	\$72,982,000	\$364,898,000
5307O: Operating assistance in urbanized areas	\$1,923,000	\$1,923,000	\$3,846,000	\$7,692,000	\$7,692,000	\$15,384,000
5310: Mobility of seniors and individuals with disabilities	\$3,370,000	\$1,310,000	\$4,680,000	\$6,740,000	\$2,620,000	\$9,360,000
53110: Operating assistance in nonurbanized areas	\$238,000	\$238,000	\$476,000	\$952,000	\$952,000	\$1,904,000
5337: State of Good Repair funds including preventive maintenance and MARC improvements	\$42,786,000	\$10,697,000	\$53,483,000	\$181,956,000	\$45,489,000	\$227,445,000
5339: Bus and Bus Facilities funds	\$3,918,000	\$979,000	\$4,897,000	\$16,115,000	\$4,028,000	\$20,143,000
CMAQ: Congestion Mitigation and Air Quality	\$43,918,000	\$10,812,000	\$54,730,000	\$176,439,000	\$43,443,000	\$219,882,000
Totals	\$164,848,000	\$43,133,000	\$207,981,000	\$681,810,000	\$177,206,000	\$859,016,000





Share your thoughts

Comments welcome through June 25, 2018 to:

The Baltimore Regional Transportation Board Attn: Public Involvement Coordinator 1500 Whetstone Way, Suite 300 Baltimore, MD 21230

- *Fax*: 410-732-8248
- *E-mail*: comments@baltometro.org
- *Twitter*: @BaltoMetroCo @BmoreInvolved #BRTBlistens

Comments are also welcome during the Public Comment Opportunity of the BRTB meetings at 9:00 am on Tuesday, June 26 and Tuesday, July 24 (scheduled vote).



